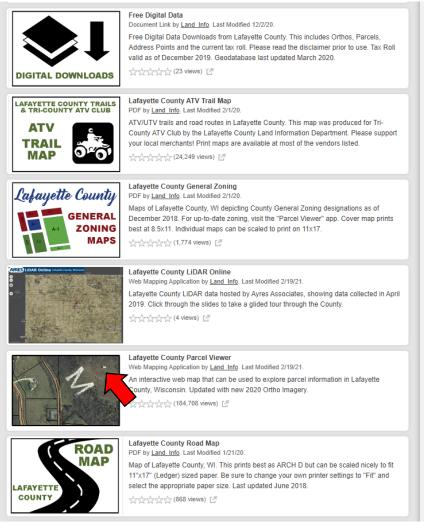
Viewing a Septic Plan


Go to lafayettecountywi.org and select "Land Info" in the bottom right corner of the screen.



Scroll down until you find "Lafayette County Parcel Viewer" and click on the image.



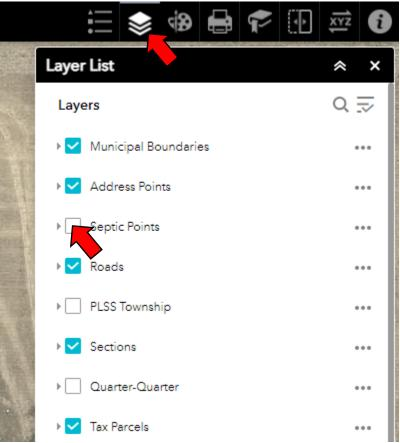
Select "Agree" if you agree to the disclaimer and then click "OK"



In the top left corner enter in the address of the site you are looking for.



In the top right corner select the "layer" icon and then select the "Septic Points" box.



Find the septic point on the map and click on the red box.



A white box should appear with the text "Click Here to View Septic Permit." Click on that text and the plan should download.

